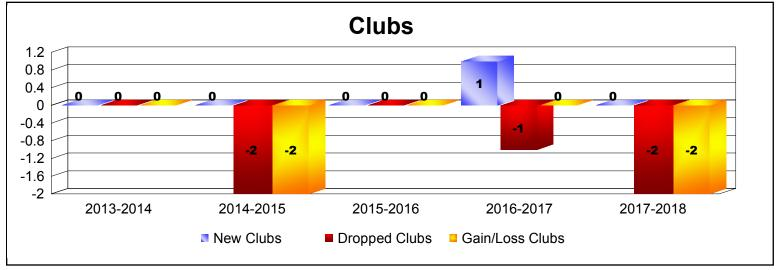
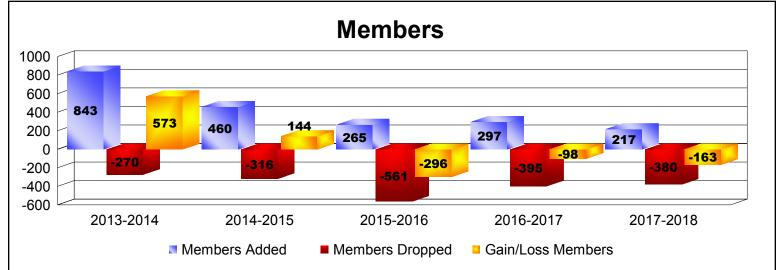
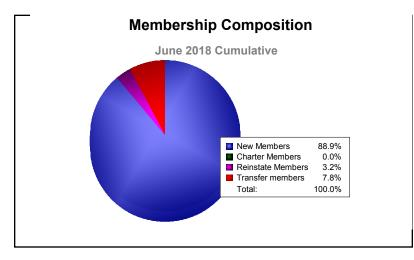
District 334 C

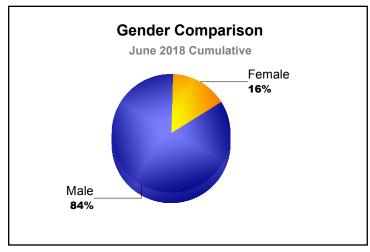
As of June 2018 Cumulative

Year	New Clubs	Dropped Clubs	Gain/ Loss Clubs	New Members	Charter Members	Reinstate Members	Transfer Members	Total Member Added	Total Members Dropped	Gain/ Loss Members
2013-2014	0	0	0	840	0	2	1	843	-270	573
2014-2015	0	-2	-2	456	0	2	2	460	-316	144
2015-2016	0	0	0	259	0	0	6	265	-561	-296
2016-2017	1	-1	0	263	23	1	10	297	-395	-98
2017-2018	0	-2	-2	193	0	7	17	217	-380	-163
Average	0	-1	-1	402	5	2	7	416	-384	32









MBR0065 Page 1 of 1 8/27/2018 9:23:45AM